




CHÍC | TILE COLLECTION

Glass tile with a shiny flair, featuring a fantastic, metallic array of colors and shapes that will illuminate any space.

These mosaic tiles create a luxurious feeling, with the addition of natural stones and a sheen that will make a statement with any installation. These opaque glass tiles have sparkle with subtle shades of color seeping through.



The unique patterns offer a contemporary style, creating a gorgeous design opportunity for any space deserving of a rich, opulent atmosphere.



ANTHCHMA

ANTHCHTS

anthologytile.com PG.3

CHÍC | TILE COLLECTION

PRODUCTS




Midnight Arabesque ANTHCHMA 12"x12" Coverage: 0.862 sqft/pc



Persian Arabesque ANTHCHPA 12"x12" Coverage: 0.862 sqft/pc



Tuscan Arabesque ANTHCHTA 12"x12" Coverage: 0.862 sqft/pc




Midnight Sun ANTHCHMS 12"x12" Coverage: 1.077 sqft/pc



Persian Sun ANTHCHPS 12"x12" Coverage: 1.077 sqft/pc



Tuscan Sun ANTHCHTS 12"x12" Coverage: 1.077 sqft/pc



Silk Elements ANTHCHSI 12"x14" Coverage: 0.969 sqft/pc

PG. 4 anthologytile.com

CHÍC | TILE COLLECTION

PRODUCT SPECS



Piece Size: 11.75"x11.75"

Chip Size: 2"x6"
Thickness: 8 mm
PCS/Box: 9
SQFT/Box: 8.721
Material: Glass



Piece Size: 10.04"x12.284

Chip Size: 2"x2"
Thickness: 8 mm
PCS/Box: 10
SQFT/Box: 8.62
Material: Glass |

Natural Stone



Piece Size: 12.599"x12.245"

Chip Size: 1 Round Thickness: 8 mm PCS/Box: 10 SQFT/Box: 10.77 Material: Glass |

Natural Stone

	Interior Wall	Interior Floor	Backsplash	Shower Floors	Shower/Wet Areas	Fireplace Surrounds	Exterior Wall	Exterior Floor	Pool/Fountain
ANTHCHMA *									
ANTHCHPA *									
ANTHCHTA *									
ANTHCHMS *									
ANTHCHPS *									
ANTHCHTS *									
ANTHCHSI **									

Application - Residential/Commercial

Presentation - Mesh Mounted

Recommended uses only apply for properly installed material according to TCNA guidelines. All information is subject to change; refer to the website for most updated information. Images were digitally enhanced; for color accuracy, please request a sample. Due to the nature of our various product, samples only represent the general appearance of any particular material. Variations in color, shape, pattern, veining. marking or texture are common due to sample size, color label printing and variations in one shipment to another.



WARNING: This product can expose you to chemicals including crystalline silica which is known to the State of California to cause cancer. For more information go towww.P65Warnings.ca.gov.

CAUTION: SILICA DUST HARMFUL IF INHALED. Exposure to silica dust from cutting, grinding, or polishing can cause acute lung injury, silicosis, or cancer. Wear a respirator when cutting, grinding, or polishing. Use wet cutting methods and do not dry cut. Children should not be present during cutting, grinding, or polishing.

**

IMPORTANT: Installation Instructions

We recommend wet cutting or the score and snap method during the installation process. Improper installation techniques could expose installer to harmful silica dust.

Do not dry cut product using power tools during the installation process. Using dry cutting methods could present a risk of acute lung injury. If adequate ventilation cannot be achieved, wear a mask or respirator. For more information, see the SDS at https://anthologytile.com

anthologytile.com PG. 5

